

03/27/2009

### W186 N11687 MORSE DRIVE GERMANTOWN, WI 53022 262-502-6610 FAX 262-502-4743

#### **DESCRIPTION:**

Resinlab<sup>™</sup> EP1026 Clear is a two part unfilled epoxy adhesive designed for high speed bonding of metals, ceramics, and most plastics. It cures to a tough semi-rigid material, and is free flowing in viscosity. It gives good resistance to water, salt spray, inorganic acids and bases, and most organic solvents. It was especially formulated to a 1:1 mix ratio for use in either MMD equipment or side-by-side dual cartridges for easy dispensing.

A handling cure is normally achieved at room temperature within 20-30 minutes with full cure in 24 hours. An elevated temperature cure schedule can be used to reach final properties quickly.

#### **TYPICAL PROPERTIES:**

All properties given are at 25°C unless otherwise noted.

PROPERTY:		VALUE:	TEST METHOD:
Color		Clear	
Viscosity RVT, #6, 2.5 RPM RVT, #7, 2.5 RPM	Part A Part B Mixed	16,000 cps (mPa·s) 15,000 cps (mPa·s) 15,500 cps (mPa·s)	TM R050-12
Specific Gravity	Part A Part B Mixed	1.16 1.12 1.14	TM R050-16
Pot Life Mass		3-5 min. 25 grams	TM R050-19
Hardness Scale		85 Shore-D	TM R050-17
Water Absorption 24 hours		1.56 %	TM R050-35
Temperature Range**		-40 to 90°C	

RESINLAB L.L.C. MAKES NO EXPRESS OR IMPLIED WARRANTIES OR MERCHANTABILITY, FITNESS OR OTHERWISE with respect to its products. In addition, while the information contained herein is believed to be reliable, no warranty is expressed or implied regarding the accuracy of the data or the results to be obtained from the use thereof. All recommendations or suggestions for use are made without guarantee inasmuch as conditions of use are beyond our control. The properties given are typical values and are not intended for use in preparing specifications. Users should make their own test to determine the suitability of this product for their own purposes.

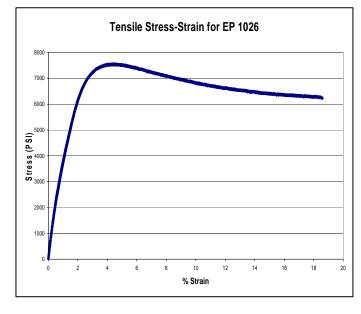
Page 1 of 5

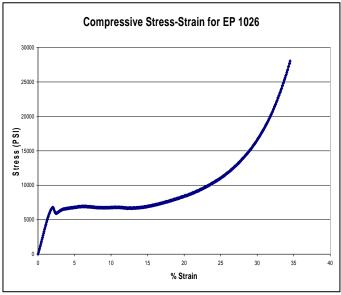


03/27/2009

### W186 N11687 MORSE DRIVE GERMANTOWN, WI 53022 262-502-6610 FAX 262-502-4743

PROPERTY:	VALUE:		TEST METHOD:
Tensile Yield Strength Ultimate Strength Break Strength Elongation At Break Modulus	<b>PSI</b> 4,000 7,500 6,500 10-20 % 450,000	N/mm <sup>2</sup> 27.6 51.7 44.8 3,100	TM R050-36
Lap Shear Strength (2024 T3 Al Abraded / MEK Wipe)	2,500	17.2	TM R050-37
Compressive Yield Strength Ultimate Strength Break Strength Modulus	4,000 > 28,000 > 28,000 200,000	27.6 > 195 > 195 1,380	TM R050-38







03/27/2009

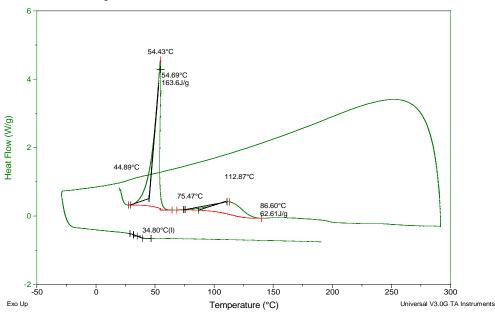
### W186 N11687 MORSE DRIVE GERMANTOWN, WI 53022 262-502-6610 FAX 262-502-4743

PROPERTY:	VALUE:	TEST METHOD:
Linear Coefficient of Thermal Expansion	60 ppm/°C (below Tg)* 209 ppm/°C (above Tg)*	
Thermal Conductivity	0.107 BTU/(hr·ft·°F) * 0.185 W/m°K *	
Dielectric Constant (25C, 100Hz)	4.5 *	
Dielectric Strength	410 V/mil 16.1 kV/mm *	
Volume Resistivity	8 x 10 <sup>14</sup> ohm-cm *	
Glass Transition Temp 1 <sup>st</sup> Exothermic Energy 1 <sup>st</sup> Onset Temp (by DSC)	34°C 163.6 J/g 44°C	TM R050-25

Sample: EP 1026 Size: 13.7000 mg Method: HP DSC Comment: 300 Full Cure + Tg

DSC

File: Z:...\DSC\EP 1026\EP 1026.001 Operator: NVo Run Date: 24-Aug-07 10:23





03/27/2009

### W186 N11687 MORSE DRIVE GERMANTOWN, WI 53022 262-502-6610 FAX 262-502-4743

#### **INSTRUCTIONS:**

- 1. Bring both components to room temperature prior to mixing. Cartridges should be stored in a vertical position to allow any air to accumulate at the tip. Mixer should be attached keeping the cartridge vertical and any air pocket purged this way. After mixer contains material, mixer tip can be dropped to dispense pre-bleed amount.
- 2. If used in bulk, weigh and mix parts A and B accurately and thoroughly, scraping sides of container often. Do not pour from mixing container, transfer to a new container as residual unmixed material may cause a tacky spot on surface of casting. If product is used in a side-by-side cartridge, attach a new static mixer with each cartridge, pre-bleed the first 3 inches of dispensed material or until a uniform color is obtained. Maintain adequate velocity during dispensing to ensure complete mixing.
- 3. Allow to cure undisturbed until product is fully gelled or tack-free to the touch.
- 4. Clean up uncured resin with suitable organic solvent such as MEK, acetone or other organic solvent.

#### SIDE - BY - SIDE CARTRIDGE SUITABILITY RATING

POOR FAIR AVERAGE GOOD EXCELLENT

This rating scale is a general guideline to give the user an expected level of success in a typical bench-top dispensing scenario.

Important process variables to consider are: Cartridge type and size, wall thickness; manual or pneumatic gun type; static mixer design and dimensions; product viscosity spread and ratio; shot size, shot frequency, flow rate; temperature range during use.

This scale also address's product stability in a cartridge. Factors such as filler content and settling rate, storage temperature and cartridge orientation are important factors which affect this.

It is important for the user to define the optimum static mix for each dispensing process, a change in any of the above variables can affect the mix quality. Dispensing the product on a flat surface using the dispensing pattern can help show the quality of mixing in terms of thoroughness and lead/lag consistency.

MIX RATIO: Part A to B

by weight 1 to 1 by volume 1 to 1

<sup>\*</sup> Asterisk denotes values considered typical to associated resin systems or extrapolated from other test results.



03/27/2009

### W186 N11687 MORSE DRIVE GERMANTOWN, WI 53022 262-502-6610 FAX 262-502-4743

\*\* Temperature Rating is based on average design requirements and is not intended as a guarantee of suitability for all applications operating at that temperature.

#### Notes:

Values presented above are considered to be typical properties, not to be used for specification purposes. Contact our Technical Department for further information.

Many epoxy resin systems are prone to crystallization as epoxy resin is a super-cooled fluid. This condition may give the product a gritty or grainy appearance (or hazy in clear products). Products in this state will not usually cure to normal and expected properties. In extreme cases it may appear solid and cured. Fluctuating temperatures (within 5 to 50°C) aggravate this phenomena. Heating the individual component to 50 to 60°C while stirring can usually restore products to original state. Storage at 25 +/- 10°C is optimum for most products.

SHELF LIFE:

12 months at 25°C. Specialty packaging may be less.